# How can we use OpenEd to locate resources for lesson planning?

Ruth Esteves & Hannah Sharples

# What are OpenEd resources?

The philosophy behind OpenEd is to produce, share and build knowledge. Creators release material and give permission to other educators to build upon or modify the material to meet the needs of their lessons and learners.

These materials can include presentation slides, podcasts, syllabi, images, lesson plans, lecture videos, maps, worksheets and even entire textbooks.

Copyright associated with material is partially or completely waived via Creative Commons licenses legal tool.

# Why use OpenEd resources?

#### • Pros

- Easily accessible
- Equity of knowledge for learners and educators
- Allows educators to collaborate and build knowledge
- Reduces costs associated with producing and distributing of course materials
- Keeps context timely
- Students can supplement education

#### • Cons



- Technological issues
- Intellectual property/copyright concerns ("fair use" ceases to apply")
- Sustainability
- Lack of student/teacher interaction

## **OpenEd Resources**

📿 common sense education®







The Global Network for Open Education



# MATHSTHROUGHSTORIES.ORG









## **Open Learning** Initiative

Transforming higher education through the science of learning.





C common sense education



## **Common Sense**

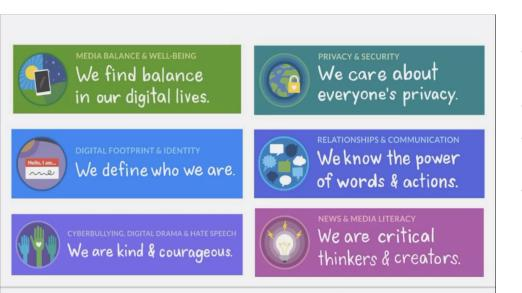
- Common Sense.com is an independent non-profit organization dedicated to helping kids thrive in a digital world that is rapidly changing.
- Designed to assist parents, educators, and advocates who are looking for educational resources to bolster kids' learning and wellbeing in the digital age.

"We rate, educate and advocate for kids, families and schools"

• Locate webinars for professional development

Example: Common Sense's Digital Citizenship Curriculum

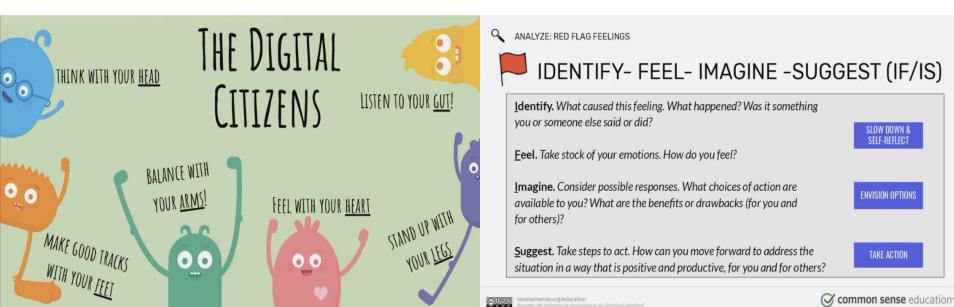
C common sense education



- Be introduced to six topics surrounding digital literacy covered in this curriculum
- Define ways to teach digital citizenship
- Be introduced to activities and resources you can use with students
- Identify ways to implement digital citizenship into your classrooms, schools, or districts

Example: Common Sense's Digital Citizenship Curriculum

Implementing digital citizenship education in your classroom  $\rightarrow$ 



**SLOW DOWN &** SELF-REFLECT

**ENVISION OPTIONS** 

TAKE ACTION

- Locate webinars for professional development Other examples:
  - Universal Design Webinar

#### Coming Next



#### 1 🖸 🖗 🖸

Creating Accessible Learning Environments: An Introduction to Universal Design for Learning WEDNESDAY, DECEMBER 4, 2019 - 200-3:00 PM PST

Universal Design for Learning (UDL) is a philosophy that embraces flexibility in the way learners are engaged in learning and addresses the accessibility of materials, tools, and practices used by and with 21st-century learners. This edWebinar will provide an overview of the guiding principles of UDL and highlight a wealth of resources to help teachers recognize ways that instruction, materials, and environments can be optimized for all learners.

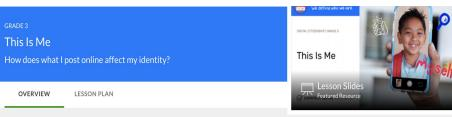
This edWebinar will be of interest to teachers, librarians, and school and district leaders of all grade levels. There will be time to have your questions answered at the end of the presentation.

#### **Privacy Training**



**RSVP** Now!

• Find lesson plans for teaching about digital citizenship



From selfies to social media, many of us create unique online identities for ourselves, and our students are no different. But do kids always understand how others might perceive what they post? Help your students think critically about the online identities they're creating.

#### 🐹 Students will be able to:

- 6 Consider how posting selfies or other images will lead others to make assumptions about them.
- Reflect on the most important parts of their unique identity.
- Identify ways they can post online to best reflect who they are.

Lesson Snapshot 🔇 Estimated time: 4		
Warm Up:	Introducing Me!	15 mins.
Interact:	How I See You	15 mins.
Wrap Up:	Selfie Do-Over	15 mins.



DIGITAL FOOTPRINT & IDENTITY

We define who we are.



This lesson meets standards for Common Core ELA, CASEL, AASL and ISTE.

#### GRADE 6

OVERVIEW

Digital Drama Unplugged How can you de-escalate digital drama so it doesn't go too far?

LESSON PLAN

FRIENDSHIPS

For kids, miscommunication is a common occurence online and on social media. Plus, being behind a screen makes it easier to say things they wouldn't say in person. So how do we help kids avoid the pitfalls of digital drama? Help them learn tips on avoiding online drama in the first place and de-escalating drama when it happens.

#### Students will be able to:

- Reflect on how easily drama can escalate online.
- Identify de-escalation strategies when dealing with digital drama.
- Reflect on how digital drama can affect not only oneself but also those around us.

Lesson Snapshot		Control Estimated time: 45 mins
Warm Up:	What Is Digital Drama?	5 mins
Explore:	Where Do People Stand?	25 mins
Wrap Up:	Act It Out	15 mins



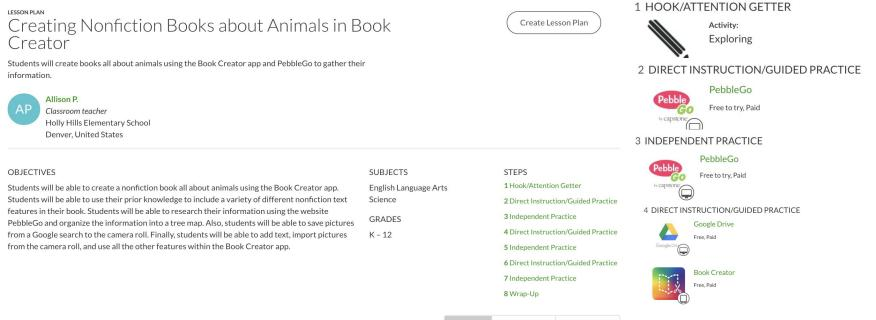
CYBERBULLYING, DIGITAL DRAMA & HATE SPEECH

#### We are kind & courageous.



This lesson meets standards for Common Core ELA CASEL, AASL and ISTE.

• Find lesson plans that utilize and integrate technology Example: Creating notification books about animals



- Locate media and tools to use in classrooms
  - → Movie reviews

## The Most Dangerous Year

Movie review by Joyce Slaton, Common Sense Media



Common Sense says

𝒙 age 12+ ★★★★★ ⑧

Affecting documentary speaks up for trans kids.

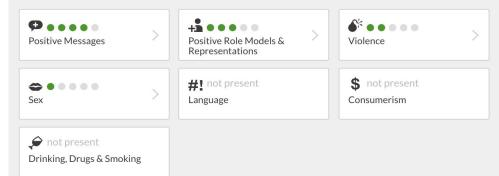
NR 2019 90 minutes

Save Ate movie

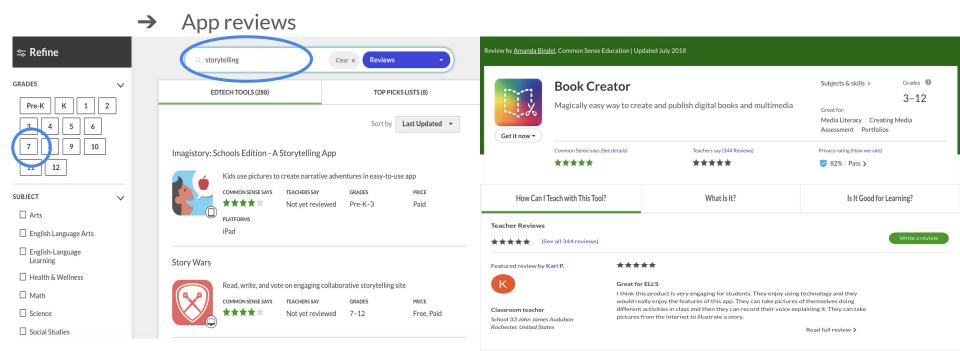


#### A LOT OR A LITTLE?

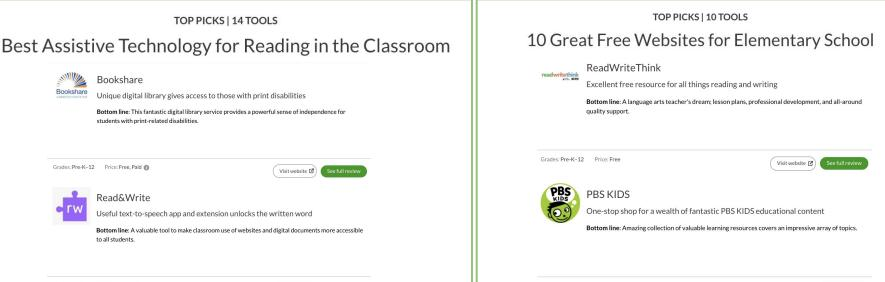
The parents' guide to what's in this movie.



• Locate media and tools to use in classrooms



- Locate media and tools to use in classrooms
  - → Top Picks lists







• Find articles and onTechEd topics of interest



Get a customizable technology guide to share with your students' families.

Answer parents' questions about tech before they ask.



Make digital citizenship a priority at school and at home.



earn key takeaways on student media use, and get helpful teaching esources.



## **Questions!**